## ELECTRONIC HEALTH RECORD (EHR) CAPABILITIES

Updating Cerner PowerPlans to Include UDENYCA™ (pegfilgrastim-cbqv)





PowerPlans group orders and treatments in one place based upon clinical guidelines and practice protocols. They help promote consistency and efficiency by helping ensure patients receive all appropriate clinical activities.

Updating PowerPlans to include UDENYCA™, a pegfilgrastim biosimilar, will communicate to the health care team that it is available to order for appropriate patients.

## **USING POWERPLANS**

Modifying existing PowerPlans to include UDENYCA™ (pegfilgrastim-cbqv) based on chosen plan of treatment

EHR FEATURE	DEFINITION
PowerPlan	Group of orders for selection
Protocol	Practice's implementation of chosen treatment plan

THIS GUIDE PROVIDES A HIGH-LEVEL OVERVIEW OF HOW TO MODIFY AND USE POWERPLANS WITHIN CERNER ONCOLOGY. THIS OVERVIEW IS DESIGNED TO PROVIDE GUIDANCE FOR YOU, YOUR PRACTICE EHR CHAMPION, OR IT STAFF.

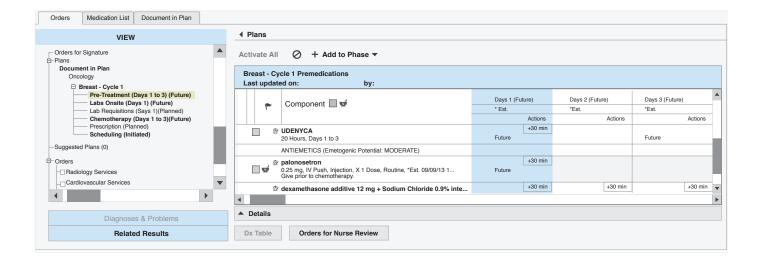
Please note that this Guide was created based upon the most current version of Cerner. Features and their locations may change as new software versions are released.

This Guide is meant to serve as summary information only and should not replace detailed instructions provided to you by your internal or external EHR support resources.

Cerner PowerPlans may enable the practice to build treatment plans based on standard group orders for easier selection. PowerPlans group appropriate therapies together based upon disease, enabling consistency of care and efficiency of ordering.

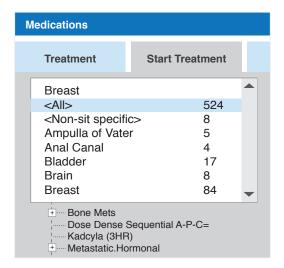
## MODIFYING AN EXISTING POWERPLAN

- Access Oncology PowerPlans and select desired PowerPlan
- Click Add to Phase
- Add additional medications as appropriate
- The added medication is now listed in the PowerPlan component grid

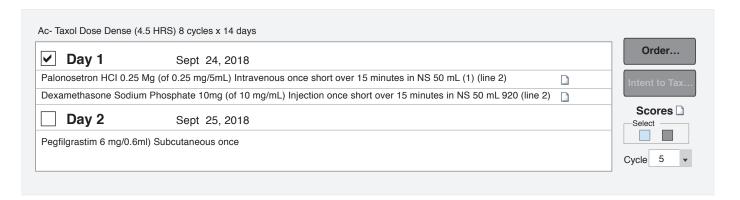


## ACCESSING AND USING THE POWERPLAN

- From the patient chart, select the **Start Treatment** tab
- Choose a Plan from the list of **Treatment Plans** matching the patient's diagnosis, or display other protocols from the dropdown



The Treatment Plan displays. Select the Cycle and Day to be ordered, and select Order



Approve the order